2 MATHANDELA MINISTROPALES



Skill: L Blends

Take turns with your partner. Move your eraser one space as you say the word and the its beginning blend. Don't stop until all of your erasers have crossed the finish line.

How to play:

The youngest player goes first. They move one of their erasers to a square in the first row. Each player must say the answer in the square to finish their move. If they cannot say the answer they go back to the original square and wait for their next turn. Players can move forward, sideways, diagonal, and backwards. However, a player cannot move their piece on a square that is already covered. The game continues until all of the players have moved their erasers to the finish line.



SEESAW AND GOOGLE SLIDES



Skill: Short 'a' Words

FINISH

bag	tap	nap	fan	cat	ram	mad	hat
ram	fan	cat	bag	nap	hat	tap	mad
nap	mad	tap	ram	hat	bag	cat	fan
cat	bag	hat	nap	fan	mad	tap	ram
mad	cat	fan	tap	ram	nap	hat	bag
			ST	AR			

set, go!

Skill: Short 'o' words

How to play:

fog	hot	log	box	top	mop	cob	dot
77	mop						top
cob	log	top	box	mop	fog	dot	hot
box	dot	fog	cob	hot	top	log	mop
dot	mop	box	log	top	cob	hot	fog



FINISH

Skill: CVC Words



Skill: Color Words

How to play





How to play





	>			SF	1		
cup	big	nol	bet	wes	cow	sit	rin.
ceb	way	zet	dup	jam	kug	mop	pet
pin	nur	neg	was	zep	hip	muz	dig
got	pot	lip	piv	jez	gib	not	wib
buy	yik	vog	sip	hez	bat	lub	yig
			ST	ARI			

&

Re



2-2

8-5

10-7

4-1

3-I

5-3

4-1

5-3

10-7

2-2

q-3

10-7

2-2

2-2

10-7

q-3

4-1

8-5

5-3

6-4

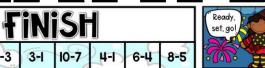
3-I

q-3

Skill: Subtraction

Take turns with your partner. If eraserone space as you solve eauation and find the differe

How to play



3-1

q-3

5-3

6-4

5-3

6-4

3-I

q-3

2-2

8-5

6-4

8-5

Skill: 3 Digit Addition


How to play

5-4-2 4-2-3	3+5+1	4 •4•2	3	137	52
	470	5	2+6+2	3-4-1	5•4•2
2 dia	会【八	115			
3444	1+2+3	6+1+3	4+4+2	2•6•2	3+5+1
4-4-2	3+5+1	4+2+3	3+4+1	6+1+3	5+4+2
5+4+2	4+2+3	4-4-2	2+6+2	I+2+3	3+5+1
	X	5+4+2 4+2+3	5-4-2 4-2-3 4-4-2	A V	

Ready, set, go!	FINISH									
		\bigotimes	\bigotimes	\otimes	\bigotimes	$\overline{\Theta}$	Θ	0		
ill: Fractions turns with your partner. Move your ser one space as you say the tion, Dan't stop until all of your		0	Θ	\bigotimes	\otimes	\otimes	\bigotimes			
sers have crossed the finish line. w to play:	8	\otimes	\bigcirc	\otimes	\bigcirc	\bigoplus	\bigcirc			
youngest player goes first. They e one of their erasers to a square he first row, Each player must say answer in the square to finish their e. If they cannot say the answer	\bigotimes		\otimes	Θ	Θ	\bigcirc	\bigotimes	\bigcirc		
r go back to the original square and I for their next turn. Players can e forward, sideways, diagonal, and kwards. However, a player cannot	\bigcirc	\otimes	\bigcirc	\otimes	$\bigoplus_{i \in I}$	\otimes	\bigcirc			
e their piece on a square that is sady covered. The game continues I all of the players have moved their sers to the 'finish line'.				ST	ARI					

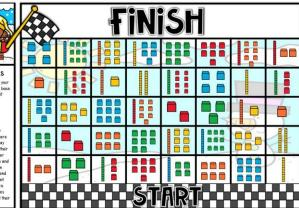
set, go! Skill: Counting Mittens

How to play:





Skill: Base Ten Blocks









Skill: Short 'i' words

Take turns with your partner. Move your eraser one space as you read each word. Don't stop until all of your erasers have crossed the finish line.

How to play:

The youngest player goes first. They move one of their erasers to a square in the first row. Each player must say the answer in the square to finish their move. If they cannot say the answer they go back to the original square and wait for their next turn. Players can move forward, sideways, diagonal, and backwards, However, a player cannot move their piece on a square that is already covered. The game continues until all of the players have moved their erasers to the Finish line'.



Students use DICITAL MINI ERASERS on the SEESAW or GOOGLES SLIDES game boards.




AMC/SEPT


Will be added May 15th



Will be added June 15th











Will be added February 15th

Will be added March 15th

MAY / JUNE

Will be added April 15th